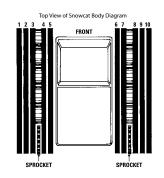
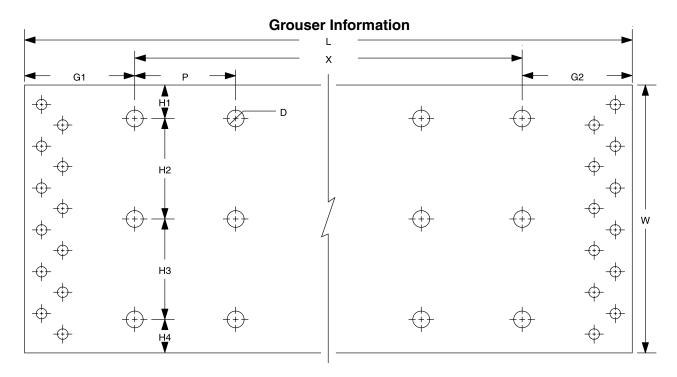
Custom Belt Order Form

Note: When obtaining measurements from your current belting, please measure from the **center line** of the bolt holes.

Please provide an email address or a fax# in the contact information, so that we can forward a drawing of your edge for approval. An approved drawing is required before we begin production. If you have any questions, please call us at 800.300.5463.



Name	
Company	
PO#	
Department	
Email	
Tel	Ext
Fax	



- Number of fabric plies in current belt _____
- Thickness of current belt _____
- Overall width of belt (W) _____
- 4. Overall length of belt (L) _____
- 5. Rows of grouser holes in belt (X) _____ Is there a grouser on the lacing?_____
- 6. Pitch (Distance between one row of grouser holes to the next) (P) _____
- 7. Number of holes/belt needed for 1 grouser _____
- 8. Diameter of grouser holes (D) _____
- 9. Distance from end of belt to first row of grouser holes (G1) _____ (G2) _____
- 10. Distance from edge of belt to first grouser hole (H1) _____
- 11. Distance between first and second grouser hole (H2) _____
- 12. Distance between second and third grouser hole (if applicable) (H3) ______
- 13. Distance from edge of belt to last grouser hole (H4) _____

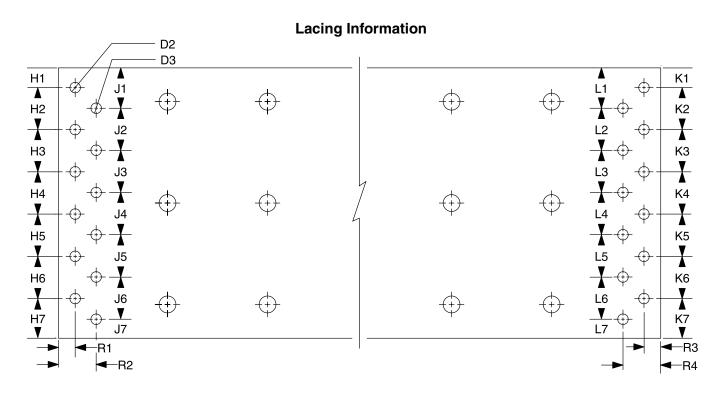


Once completed, fax to your FallLine Sales Representative at 775.827.6749 or email to info@FallLine.com

Custom Belt Order Form

Note: When obtaining measurements from your current belting, please measure from the **center line** of the bolt holes.

Please provide an email address or a fax# in the contact information, so that we can forward a drawing of your edge for approval. An approved drawing is required before we begin production. If you have any questions, please call us at 800.300.5463.



Details for First Row of Lacing Holes

1 Nu	mber of	lacing	holes	in	first row	

- 2. Diameter of lacing holes (D2)
- 3. Distance from end of belt to first row of lacing holes (R1) _____ (R3) _____
- 4. Distance from edge of belt and first lacing hole (H1) _____ (K1) _____
- 5. Distance from edge of belt and last lacing hole (H7) _____ (K7) _____
- 6. Please provide the distance between all applicable lacing holes:

(H2)	(H3)	(H4)	(H5)	(H6)
	(K3)		(K5)	(K6)

Details for Second Row of Lacing Holes (if applicable)

- 1. Number of lacing holes in second row _____
- 2. Diameter of lacing holes (D3) _____
- 3. Distance from end of belt to second row of lacing holes (R2) _____ (R4) ____
- 4. Distance from edge of belt and first lacing hole (J1) _____ (L1) _____
- 5. Distance from edge of belt and last lacing hole (J7) _____ (L7) _____
- 6. Please provide the distance between all applicable lacing holes:

(J2)	(J3)	(J4)	(J5)	(J6)
(L2)	(L3)	(L4)	(L5)	(L6)



Once completed, fax to your FallLine Sales Representative at 775.827.6749 or email to info@FallLine.com